

Analysis Report

THE SDC PORTFOLIO IN FINANCIAL SECTOR DEVELOPMENT (FSD) 2015 – 2019

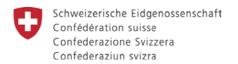


Table of Contents

1	. Rationale & Methodology	1
	1.1 Short definition on what is FSD:	1
	1.2 Rationale and methodology of the FSD portfolio analysis:	1
	1.3 FSD Portfolio categorisation	2
	1.4 Limitations	3
2	. Findings	3
	2.1 Number of projects	3
	Box: Swiss Capacity Building Facility (SCBF)	4
	2.2 Expenditures	4
	2.3 Geographical dimension	5
	2.4 Sector groups	5
	2.5 Anchoring in SDC organisational structure	7
	2.6 Thematic analysis	8
	Box: Cash and voucher assistance in a humanitarian context	10
3	. Мар	11
4	. FSD Project Lists	13
	4.1 Core FSD projects list 2015-2019	13
	4.2 Core FSD contribution to specialised organisations 2015-2019	23
	4.3 Projects with FSD components 2015-2019	24
5	. Annex	43
	5.1 Annex 1 SAP codes for FSD	43

1. Rationale & Methodology

1.1 Short definition on what is FSD:

The SDC has been engaged in financial sector development (FSD) as an important poverty alleviation strategy for over 40 years, focusing on promoting broad and extensive access to financial services for low-income households (notably low-income women), smallholder farmers, and small businesses.

The SDC has focused its efforts on financial inclusion by promoting access and usage to basic and formal financial services and products: a bank account, credit, insurance, savings products which are available to people that are actively and effectively using these services to meet their daily needs for their well-being.

Financial inclusion is highly unequal with poor people being the least served by financial institutions. Providing access to adequate services and products, along with financial literacy, is essential in order to reduce inequalities, vulnerability, to achieve a more effective cushion against economic and market fluctuations and save for larger investments such as children's education or the setting up of a business.

1.2 Rationale and methodology of the FSD portfolio analysis:

The objectives of the portfolio analysis were to:

- a. Establish an overview on current and recently completed SDC projects on FSD
- b. Get a better understanding for the thematic and organisational anchoring of FSD projects within the SDC. This helps to further grasp the groups of SDC staff that may benefit from guidance around FSD.
- c. Use the results of the FSD portfolio analysis to contribute to internal and external communication about what the SDC is doing on the topic of FSD.

The time frame considered for the FSD portfolio analysis is 2015 – 2019.

The methodology consisted of the following main steps¹:

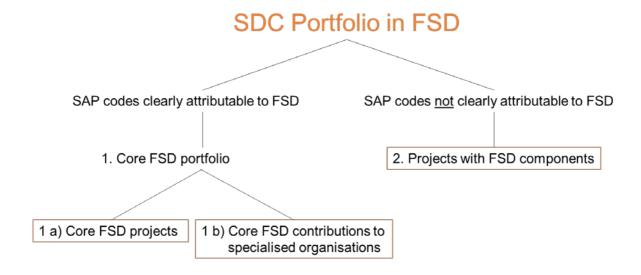
- a. Definition of exact cut-off dates: Projects with an end date after 1.1.2015. Expenditures taken into account until 31.12.2019.
- b. Definition of analysis dimensions and disaggregation levels required.
- c. Identification of SAP codes that are clearly attributable to FSD (see annex 1), extract the corresponding report from the SAP system, superficial cleaning (removal of non-project type interventions, except contributions to specialised organisations), Classification of each project into Banking and Insurance dimensions
- d. Analysis of SAP codes that are not clearly attributable to FSD but may lead to projects that feature FSD components (i.e. SAP codes that may be indirectly related to FSD), extract corresponding SAP report as a basis for the "universe" of projects potentially featuring FSD components
- e. Key informant interviews with selected SDC staff members for identification of projects with FSD components among this "universe", ranking according to level of certainty

¹ Further details about the methodology can be found in the methodological logbook of the FSD portfolio analysis – available on request from the Inclusive Economic Development (IED) expert team of SDC. The Portfolio Analysis was led by the IED expert team and supported by the IED Backstopping mandate team for FSD.

- f. Selective screening of credit proposals to confirm the existence of FSD components for those projects with a substantial budget (above 1 Mio CHF) and ranked with medium level of certainty in the previous step.
- g. Establishment of FSD project list (see section 4) based on the above steps and according to three categories as defined below.
- h. Analysis and reporting

1.3 FSD Portfolio categorisation

Throughout the process of analysis, the following categorisation has been agreed upon on:



1. Core FSD portfolio

1. a) Core FSD projects: Project-type interventions that feature at least one SAP code that is clearly attributable to FSD

Detailed definition:

- Projects that feature an SAP code² that is clearly attributable to FSD (see annex 1).
- The category contains "project-type interventions" referring to the type of aid classification used by SDC's statistical office³.
- 1. b) Core FSD contributions to specialised organisations: Contributions to highly specialised multilateral organisations and platforms that feature at least one SAP code that is clearly attributable to FSD

Detailed definition:

- Contributions that feature an SAP code that is clearly attributable to FSD (see annex 1).
- This part of the SDC FSD portfolio covers contributions to multilateral organisations and platforms that are highly specialised in FSD. As opposed to category 1a) above, the initiatives in

² The question of how SAP codes are used was not taken up during the analysis leading to the FSD portfolio. Possibly the use of SAP codes for specific projects can be a subject of discussion in view of future phases of these projects.

³ The term "project-type interventions" refers to the type of aid classification used by SDC's statistical office for official development assistance (ODA) reporting to the Development Assistance Committee (DAC/OECD). Core funding of NGOs and multilateral organisations and contributions to specific-purpose funds managed by international organisations are separate categories. Moreover, small action credit lines were removed from this category.

- this category 1b) do not enter the definition of "project-type interventions" (see footnote on category 1a)).
- This category does not contain any core contribution to NGOs or other organisations/platforms that are not exclusively dedicated to FSD.

2. Projects with FSD components

Project-type interventions that were identified through a comprehensive analysis to feature components addressing FSD

Detailed definition:

- Projects that do not feature any of the SAP codes that are clearly attributable to FSD.
- These projects were identified as having FSD components, through an analysis process⁴ that contained a) a comprehensive analysis of other potentially relevant SAP codes, b) structured interviews with targeted SDC staff and c) screening of credit proposals.
- Projects with smaller budgets (below 1 million CHF) were not considered

1.4 Limitations

There are a number of limitations to this analysis stemming from the source of data and the methodology chosen:

- For a small number of the projects featuring SAP codes clearly attributable to FSD there are doubts whether the projects really work on FSD in practice (i.e. if the SAP code was correctly used). However, it was decided that the question on how the existing SAP codes are used is not part of this portfolio analysis. Thus, in line with the methodology described above, these few projects were included anyways in the analysis as core FSD projects (i.e. under category 1a). Possibly the use of SAP codes for specific projects can be a subject of discussion in view of future phases of these projects.
- For many projects, it was observed that the use of SAP codes changes throughout the project lifespan. Consequently, the clear attribution of projects to one sector group is challenging. It was decided to solve this challenge by analysing sector groups based on expenditures instead of entire projects.
- As described in the methodology above, interviews with key informants were used as one step to identify projects with FSD components (i.e. category 2). Due to the qualitative and selective nature of these interviews, there is a certain risk that some more projects with FSD components were missed.

2. Findings

2.1 Number of projects

At the end of 2019, the SDC FSD portfolio consisted of **79** projects (i.e. active in 2019) among which: **24** core FSD projects (category 1a), **2** core FSD contributions (category 1b) and **53** projects with FSD components (category 2).

Throughout the whole period 2015-2019, the SDC FSD portfolio consisted of **113**⁵ projects among which: **45** core FSD projects (category 1a), **2** core FSD contributions (category 1b) and **65** projects with FSD components (category 2)

⁴ Each step is documented in further detail in the methodological logbook of the FSD portfolio analysis.

⁵ See section 4 for full projects list

Box: Swiss Capacity Building Facility (SCBF)

The Swiss Capacity Building Facility (SCBF) is of major importance in the SDC's efforts to develop the financial sector with the aim of fighting poverty. The SCBF is dedicated to promoting responsible financial inclusion that meets the needs of smallholder farmers and small-scale entrepreneurs, especially women and those living in rural areas, to improve their livelihoods and rise out of poverty. The facility is co-funded by SDC and other partners including Swiss financial institutions. In the above analysis on the number of projects in the SDC FSD portfolio, the SCBF is counted as one project among the core FSD projects. However, it is important to highlight that under the SCBF "umbrella", there are many specific projects. Since its inception in 2011, SCBF co-funded 129 projects in 42 countries. On average, this is over 14 projects a year. SCBF's main focus is: Product up-scaling, feasibility studies and financial education campaigns.

In 2019 there were 49 SCBF active projects, which can be categorised according to the two thematic dimensions of the SDC FSD portfolio analysis (see more explanation under section 2.6):

- ➤ 26 projects are engaged in the thematic dimension "banking", including loans and savings products and financial educations programmes
- ➤ 23 projects are engaged in the thematic dimension "insurance", i.e. insurance products, financial education related to insurance as well as savings-linked insurance programmes.

2.2 Expenditures

The following analysis on expenditures is done only for the core FSD projects and the core FSD contributions to specialised organisations (categories 1a and 1b). This is due to the methodology for expenditure analysis, which takes into account SAP codes that are clearly attributable to FSD.⁶

The expenditures of the 24 core FSD projects active in 2019 amounted to **12,419,081 CHF.** Taking into account the whole period covered by the analysis 2015-2019, i.e. the 45 core FSD projects, the average yearly expenditures was of **10,232,896 CHF** (see figure 1- 1a data).

The expenditure of the 2 core FSD contributions to specialised organisations amounted to **350,000 CHF** in 2019. The average yearly expenditures of core FSD contributions for the whole period 2015-2019 was **741,623 CHF** (see figure 1- 1b data).

⁶ For the expenditure analysis in general, the methodological guidance is provided by the SAP manual of the SDC. Among SAP codes, the 3 priority levels are taken into account with the following thematic allocation key: 50% / 30% / 20% for partial actions with 3 priority sectors; 70% / 30% for partial actions with 2 priority sectors; 100% for partial actions with 1 priority sector



Figure 1- Expenditures per year in CHF

2.3 Geographical dimension

The 24 projects active in 2019 were being implemented across 13 countries and 6 regions (see map section 3). For the whole period since 2015, the 45 projects were implemented in 19 countries, and 9 regions.

The two projects relating to the Core FSD contributions to specialised organisations are both on a global level with interventions on several continents.

- Distribution of portfolio across the following regions:

Region	N. of core FSD projects and contributions	N. of projects with FSD components
East and South Asia	7	14
Eastern Europe and CIS	2	9
Global	9	4
Latin America and Caribbean	11	3
North Africa and Middle East	5	3
Sub-Saharan Africa	13	32
Grand Total	47	65

2.4 Sector groups ⁷

For the 47 core FSD projects and core FSD contributions to specialised organisations implemented in the period 2015-2019, 64% of the expenditures were from the "employment & economic

 $^{^{7}}$ As defined by the SDC SAP manual, the sector groups have been defined based on the sector with priority 1 which is the main sector in which the intervention took place (see SDC SAP manual, page 4)

development" sector group, in second position comes the sector group "agriculture & food security" with 28%. The last four sector groups showing in the pie chart represent each less than 4%.

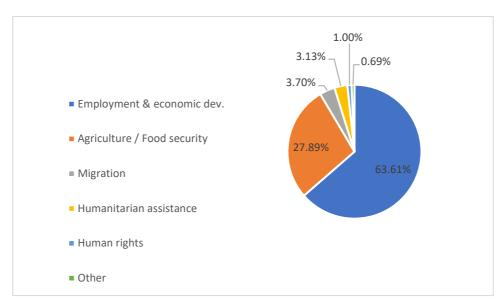


Figure 2-Sector groups, FSD Core Portfolio expenditures 2015-2019

For the 26 core FSD projects and core FSD contributions to specialised organisations active in 2019, we can observe a reversed tendency for the predominant sector groups with the "agriculture & food security" representing 45% of the expenditures while "employment & economic development" represents 40%, migration 12%, and humanitarian assistance 3%:

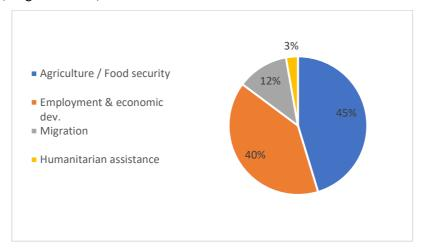


Figure 3- Sector groups, FSD core portfolio expenditures 2019

When comparing the core FSD portfolio with the projects portfolio comprising FSD components, a similar trend is observed in the distribution between sector groups, making "agriculture and food security" and "employment and economic development" the main sector groups. The third "health" sector group concerns health projects comprising insurance components.

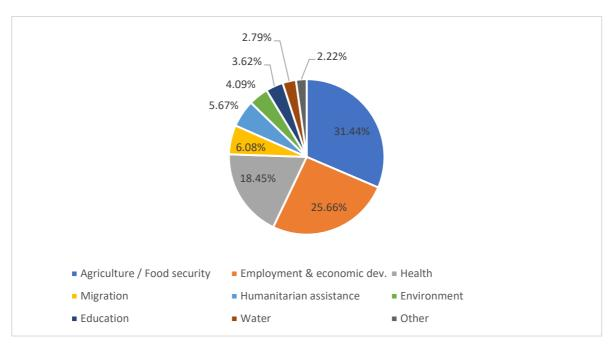


Figure 4- Sector groups, FSD components projects expenditures 2015-2019

2.5 Anchoring in SDC organisational structure

The 26 core FSD projects and contributions active in 2019 were analysed in terms of their distribution across the SCD organisational structure as shown in figure 5. The majority of projects are anchored in the South Cooperation domain. The findings are similar for the whole analysis period with 30 projects out of the 47 falling into the South Cooperation domain (figure 6).

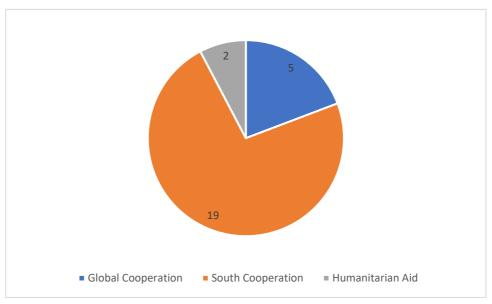


Figure 5- Distribution of core FSD projects and contributions across SDC domains in 2019

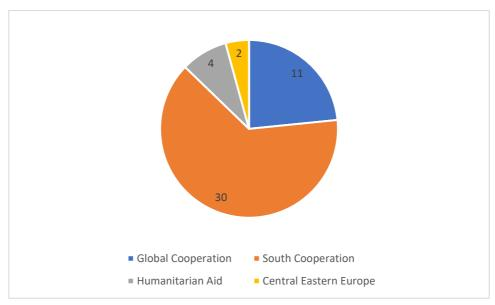


Figure 6- Distribution of core FSD projects and contributions across SDC domains in 2015 - 2019

2.6 Thematic analysis

The portfolio analysis distinguishes between two thematic dimensions: banking⁸ and insurance⁹. It is important to highlight that there is an overlap between these two dimensions (as illustrated by figure 7), meaning that a part of the projects tackle both dimensions at the same time.

With regards to 2019, 13 of the 24 core FSD projects focused on **banking** (i.e. savings, credits, remittance, financial education), 9 focused on both **banking and insurance** while only 2 focused solely on **insurance**.

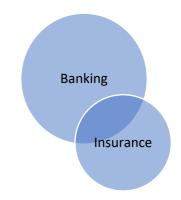


Figure 7- Stylized illustration of the two broad thematic dimensions of the SDC FSD portfolio

With regards to the whole timeframe covered (2015-2019), 26 of the 45 core FSD projects focused on **banking** (i.e. savings, credits, remittance, financial education), 14 focused on **banking and insurance** while only 5 focused solely on **insurance**.

⁸ All financial products, including digital financial products, except insurance. i.e. savings, credits, payments, strengthening financial institutions, generally microfinance, access to finance, remittances, leasing, savings & lending groups (informal), value chain financing, financial education

⁹ Financial products to help poor people manage risks (such as illness, death, harvest failure, etc.) based on traditional insurance principles adapted to meet the needs and payment capacity of the poor

Figures 8 and 9 provide an insight into the distribution of "insurance projects" (among core FSD projects) across sector groups, taking into account the whole period 2015-2019. Figure 8 shows the distribution of the 14 projects focusing on both insurance and banking whereby the predominance of the "employment & economic development" sector group can be observed. However, focusing only on the 5 projects working on insurance alone, the findings change (see figure 9) whereby the sector group "humanitarian assistance" takes an important role.

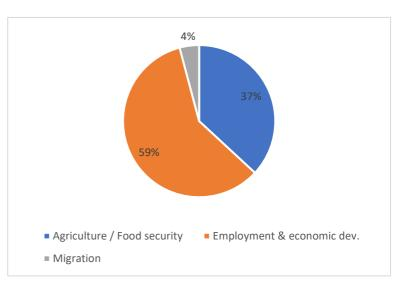


Figure 8- Distribution of core FSD projects working on insurance and banking across sector groups based on expenditure from 2015 to 2019

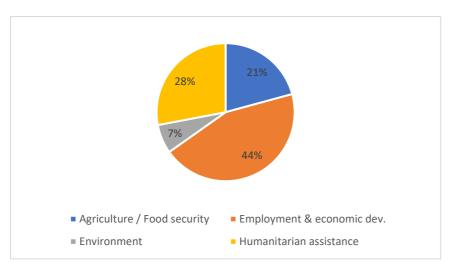


Figure 9- Distribution of core FSD projects working only on insurance across sector groups based on expenditure from 2015 to 2019

From the 65 projects identified with relevant FSD components, 47 of them had a component focusing on **banking** (i.e. savings, credits, remittance, financial education), 13 had a focused solely on **insurance** while only 4 focused on both **banking and insurance**.

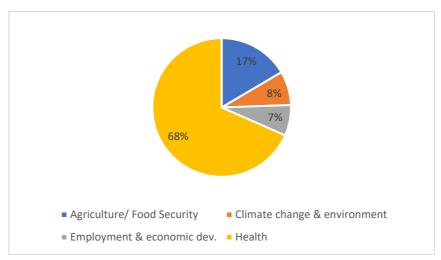


Figure 10- Distribution of projects with FSD components and working on insurance (alone or combined with banking) across sector groups based on expenditure from 2015 to 2019

Cross analysing those 17 projects with FSD components working on either insurance alone or on both insurance and baking with sector groups, the picture looks quite different than in the case of core FSD projects. As shown in figure 10, the health sector group represents the largest share of expenditure due to major health projects featuring health insurance.

Box: Cash and voucher assistance in a humanitarian context

According to the definition of the Cash Learning Partnership¹⁰, cash and voucher assistance (CVA) refers to all programmes where cash transfers or vouchers for goods or services are provided directly to recipients. In the context of humanitarian assistance, the term is used to refer to the provision of cash transfers or vouchers given to individuals, household or community recipients, not to governments or other state actors. CVA is an assistance modality and not a theme nor a sector.

Global spending on humanitarian CVA has steadily increased over the past few years, reaching 17.9 per cent (USD 5.6 billion) of global humanitarian spending in 2019. Today, CVA is an important part of most humanitarian responses.

Swiss Humanitarian Aid is a pioneer in using CVA in humanitarian assistance. While it is only in the last fifteen years that the use of the modality has significantly increased in global humanitarian responses, the SDC has been using cash assistance since the late 1990s. While SDC's work with CVA modality has not been taken into account in the FSD portfolio analysis, it is important to realise that there are relevant points of intersection between the CVA and FSD:

Strong financial institutions and payment mechanisms existing in SDC partner countries can support preparedness, so that cash transfers are as quick, efficient and effective as possible when a crisis hits.

During a crisis, where feasible, digital payment systems or other suitable formal financial channels should be used because of their advantages for delivering accountable, secure transfers (COVID-19 pandemic is a good example)¹¹.

There is a potential that CVA can lead to greater financial inclusion of affected populations during and after a crisis.

¹⁰ https://www.calpnetwork.org/library/#CVA

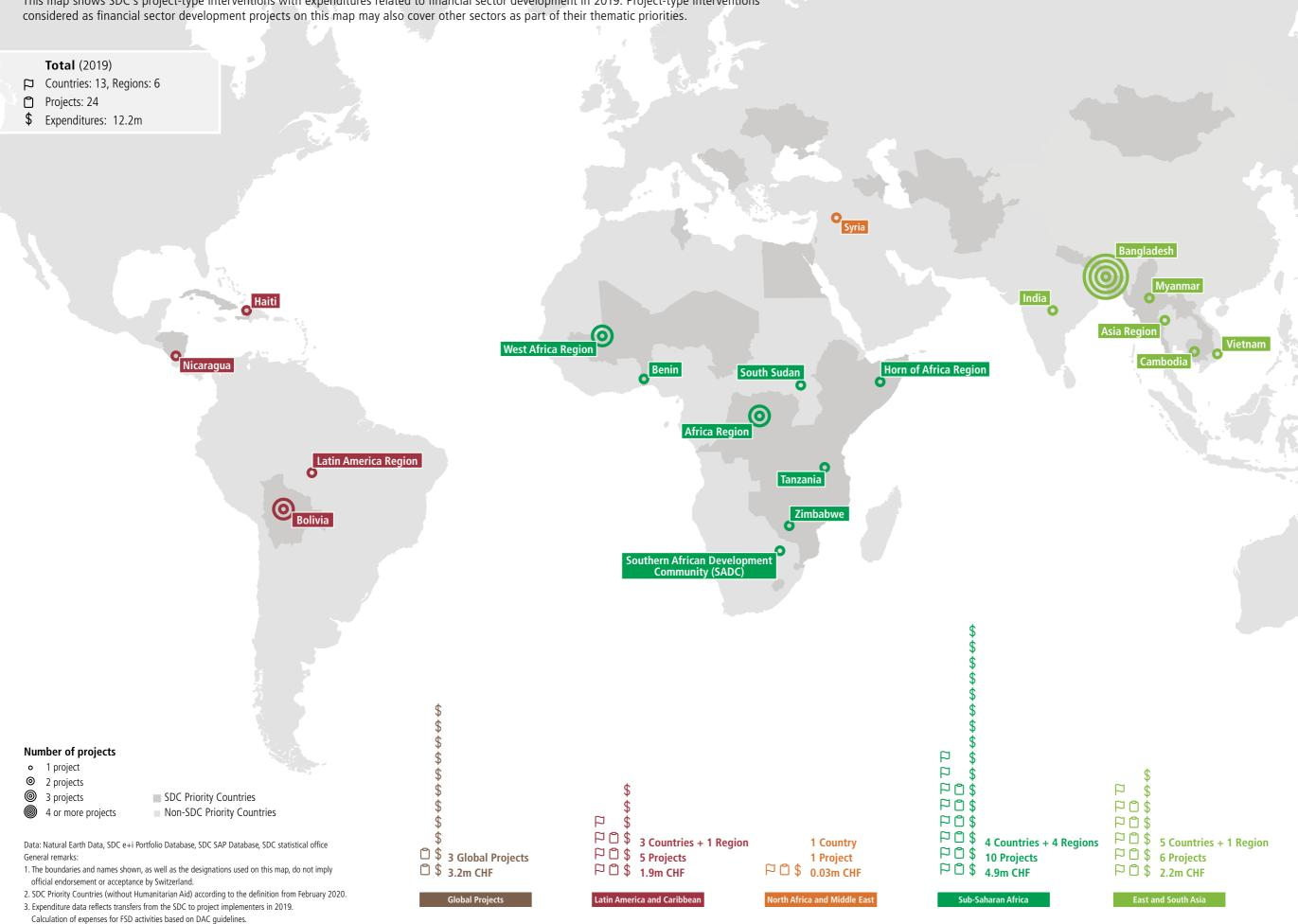
¹¹ cash and voucher assitance GUIDANCE- covid-19 (humanitarianresponse.info)

3. Map

Only projects active at the end of 2019 *See next page.*

The SDC financial sector development portfolio in 2019

This map shows SDC's project-type interventions with expenditures related to financial sector development in 2019. Project-type interventions



4. FSD Project Lists

In the following tables, the projects are listed according to the established categories:

- 4.1 Core FSD projects (category 1a)
- 4.2 Core FSD contributions to specialised organisations (category 1b)
- 4.3 Projects with FSD components (category 2)

4.1 Core FSD projects list 2015-2019¹

Project Number	Phase	Title	Partner Country	World region	Expenditure 2019	Expenditure 2015- 2019	Theme	Note (Comments and overlaps with Private Sector Development (PSD) portfolio)
7F-03518	7F- 03518.03	Economic Research Forum Arab Countries - Core funding	Egypt	North Africa and Middle East	-	4'000.00	Banking	
7F-06373	7F- 06373.01	Credit and Savings Associations	Mozambique	Sub-Saharan Africa	-	93'826.00	Banking & Insurance	
	7F- 06373.02		Mozambique	Sub-Saharan Africa	-	2'688'399.00	Banking & Insurance	

¹ The Core FSD projects depicted in the map under section 3 of this report are included in this list alongside other core FSD projects active in the period 2015 - 2019

Project Number	Phase	Title	Partner Country	World region	Expenditure 2019	Expenditure 2015- 2019	Theme	Note (Comments and overlaps with Private Sector Development (PSD) portfolio)
7F-06552	7F- 06552.01	PROSEDER, Promotion of Microinsurance for agricultural production	Bolivia	Latin America and Caribbean	-	- 2'018'616.00	Banking & Insurance	Overlap with PSD portfolio
	7F- 06552.02		Bolivia	Latin America and Caribbean	549'079.00	1′392′269.00	Banking & Insurance	
7F-06626	7F- 06626.02	Alliances Lesser Caucasus Programme in Georgia	Georgia	Eastern Europe and CIS	-	581'060.00	Banking & Insurance	
7F-09961	7F- 07269.01	Technical Assistance Facility for Sustainable Business Development in Agriculture	Global (several continents)	Global	-	60'000.00	Banking & Insurance	
7F-07324	7F- 07324.04	Contribution to Livelihoods and Food Security Trust Fund (LIFT)	Myanmar	East and South Asia	-	330'000.00	Banking	Overlap with PSD portfolio
	7F- 07324.06		Myanmar	East and South Asia	570′745.00	570′745.00	Banking	

Project Number	Phase	Title	Partner Country	World region	Expenditure 2019	Expenditure 2015- 2019	Theme	Note (Comments and overlaps with Private Sector Development (PSD) portfolio)
7F-07719	7F- 07719.01	Swiss Capacity- Building Facility for e+i	Global (several continents)	Global	-	200'000.00	Banking & Insurance	
	7F- 07719.02		Global (several continents)	Global	16'637.00	10'492'630.00	Banking & Insurance	
7F-07807	7F- 07807.02	Ensuring food security for smallholder farmers with microinsurance and microcredit	South African Dev. Comm. (SADC)	Sub-Saharan Africa	1'121'487.00	2′273′487.00	Banking & Insurance	
			Zimbabwe	Sub-Saharan Africa	293'779.00	293'779.00	Banking & Insurance	
7F-07916	7F- 07916.01	Fonkoze and Catastrophe Microinsurance	Haiti	Latin America and Caribbean	-	23′766.00	Insurance	
7F-07934	7F- 07934.03	Micro-insurances for smallholder rice farmers in Asia	Asia	East and South Asia	28'940.00	28'940.00	Banking & Insurance	Overlap with PSD
			Cambodia	East and South Asia	60'654.00	60'654.00	Banking & Insurance	
			India	East and South Asia	219'415.00	412′729.00	Banking & Insurance	

Project Number	Phase	Title	Partner Country	World region	Expenditure 2019	Expenditure 2015- 2019	Theme	Note (Comments and overlaps with Private Sector Development (PSD) portfolio)
			Viet Nam	East and South Asia	58'837.00	58'837.00	Banking & Insurance	
7F-07994	7F- 07994.01	Climate resilience through risk	India	East and South Asia	-	854'356.00	Insurance	
7F-08047	7F- 08047.02	NORDAFRIKA DCAF Security Sector Reform	Maghreb	North Africa and Middle East	-	150′000.00	Banking	
7F-08204	7F- 08204.02	North Africa Swiss Capacity Building Facility	Maghreb	North Africa and Middle East	-	1'049'525.00	Banking & Insurance	Project not counted as a standalone project, but as part of project 7F-07719
7F-08255	7F- 08255.01	Agri-Fin Mobile Innovations	Global (several continents)	Global	-	24'035.00	Banking & Insurance	
7F-08317	7F- 08317.01	ALPs African Livelihoods Partnership	Africa	Sub-Saharan Africa	-	1'536'986.00	Banking	
7F-08449	7F- 08449.01	Institutional Governance and Greater Financial Inclusion in microfinance	Latin America Regional	Latin America and Caribbean	375'000.00	2'309'637.00	Banking	

Project Number	Phase	Title	Partner Country	World region	Expenditure 2019	Expenditure 2015- 2019	Theme	Note (Comments and overlaps with Private Sector Development (PSD) portfolio)
7F-08452	7F- 08452.01	Assessment restrictive measures	Syrian Arab Republic	North Africa and Middle East	30'657.00	41′614.00	Banking	
7F-08569	7F- 08569.01	African Risk Capacity (ARC)	Africa	Sub-Saharan Africa	-	315'833.00	Insurance	
	7F- 08569.02		Africa	Sub-Saharan Africa	240'000.00	1'207'895.00	Insurance	
	7F- 08569.03		Africa	Sub-Saharan Africa	-	-	Insurance	
7F-08596	7F- 08596.01	Bangladesh Agricultural and Disaster Insurance Programme (BADIP)	Bangladesh	East and South Asia	800'090.00	2′356′084.00	Insurance	Overlap with PSD portfolio
7F-08634	7F- 08634.01	Rural Markets	Bolivia	Latin America and Caribbean	- 4'457.00	1'384'341.00	Banking & Insurance	
	7F- 08634.02		Bolivia	Latin America and Caribbean	493′318.00	759′318.00	Banking & Insurance	
7F-08679	7F- 08679.01	Microinsurance regional project	Central America	Latin America and Caribbean	-	152'900.00	Insurance	

Project Number	Phase	Title	Partner Country	World region	Expenditure 2019	Expenditure 2015- 2019	Theme	Note (Comments and overlaps with Private Sector Development (PSD) portfolio)
			Latin America Regional	Latin America and Caribbean	-	532′735.00	Insurance	
7F-08734	7F- 08734.01	On-Demand Services Project regional	Azerbaijan	Eastern Europe and CIS	-	153′873.00	Banking	
7F-08738	7F- 08738.01	Programme d'appui à la production agricole en Haïti PAPAH	Haiti	Latin America and Caribbean	11′266.00	2′514′280.00	Banking & Insurance	
	7F- 08738.02		Haiti	Latin America and Caribbean	237′070.00	237′070.00	Banking & Insurance	
7F-08940	7F- 08940.01	Local Economic Development in the Golf de Fonseca Region (SURCOMPITE)	Honduras	Latin America and Caribbean	-	488'485.00	Banking	
7F-09009	7F- 09009.01	IndigoDigital: Remittances transfers	Not specified	North Africa and Middle East	-	503′562.00	Banking	Project was not allocated a country but should be under Morocco

Project Number	Phase	Title	Partner Country	World region	Expenditure 2019	Expenditure 2015- 2019	Theme	Note (Comments and overlaps with Private Sector Development (PSD) portfolio)
7F-09035	7F- 09035.01	IGAD-FAO Partnership Programme on Building Resilience for (Agro-) Pastoralist Communities	Horn of Africa	Sub-Saharan Africa	228'000.00	1'036'788.00	Banking & Insurance	
7F-09060	7F- 09060.01	JIWASA Programme - Strengthening Urban MSEs	Bolivia	Latin America and Caribbean	-	785′209.00	Banking	Overlap with PSD portfolio
7F-09112	7F- 09112.01	UNWOMEN: Women's Political and Economic Empowerment and Governance Programme	Global (several continents)	Global	-	545'436.00	Banking	
7F-09152	7F- 09152.01	Desarrollo Economico Territorial- PRODET	Nicaragua	Latin America and Caribbean	221′359.00	1'320'454.00	Banking	Overlap with PSD portfolio
7F-09218	7F- 09218.01	VINCULAR – Encadenamientos productivos	Nicaragua	Latin America and Caribbean	-	69'463.00	Banking	
7F-09230	7F- 09230.01	Support for the third International Conference on	Global (several continents)	Global	-	220'078.00	Banking	

Project Number	Phase	Title	Partner Country	World region	Expenditure 2019	Expenditure 2015- 2019	Theme	Note (Comments and overlaps with Private Sector Development (PSD) portfolio)
		Financing for Sustainable Development						
7F-09248	7F- 09248.01	Financement des fonds agricoles nationaux du Bénin (FinAgri)	Benin	Sub-Saharan Africa	233'128.00	569'788.00	Banking	Overlap with PSD portfolio
7F-09321	7F- 09321.01	Transformation UNRWA's Microfinance Department	MENA regional	North Africa and Middle East	-	141′510.00	Banking	
7F-09323	7F- 09323.01	UNDP AFIM African Facility for Inclusive Markets 2.0	Africa	Sub-Saharan Africa	-	1'752'632.00	Banking	
7F-09375	7F- 09375.01	Youth-Inclusive Rural Finance	Tanzania (United Republ. of)	Sub-Saharan Africa	19'484.00	19'484.00	Banking	Overlap with PSD portfolio
7F-09399	7F- 09399.02	Improved food security, nutritional status and incomes among vulnerable households in Juba, South Sudan	South Sudan	Sub-Saharan Africa	-	450'000.00	Banking	

Project Number	Phase	Title	Partner Country	World region	Expenditure 2019	Expenditure 2015- 2019	Theme	Note (Comments and overlaps with Private Sector Development (PSD) portfolio)
7F-09430	7F- 09430.03	Enhancing security coordination and local contextual understanding to increase humanitarian access	South Sudan	Sub-Saharan Africa	99'750.00	174'750.00	Banking	
7F-09447	7F- 09447.01	Social Entrepreneurship Catalytic Impact Financing for Latin America and the Caribbean (LAC- IMPACT)	Latin America Regional	Latin America and Caribbean	-	3'082'979.00	Banking	
7F-09504	7F- 09504.01	Appui à la décentralisation financière	West Africa Regional	Sub-Saharan Africa	6′227.00	51′315.00	Banking	
7F-09807	7F- 09807.01	Strengthened and Informative Migration Systems (SIMS)	Bangladesh	East and South Asia	300'000.00	300'000.00	Banking	
7F-09845	7F- 09845.01	Inclusion financière dans l'Union Economique et	West Africa Regional	Sub-Saharan Africa	313′532.00	630'478.00	Banking & Insurance	

Project Number	Phase	Title	Partner Country	World region	Expenditure 2019	Expenditure 2015- 2019	Theme	Note (Comments and overlaps with Private Sector Development (PSD) portfolio)
		Monétaire Ouest Africaine (UEMOA)						
7F-09990	7F- 09990.01	Scaling Social & Impact Enterprises	Bangladesh	East and South Asia	115′749.00	115′749.00	Banking	Overlap with PSD portfolio
7F-10001	7F- 10001.01	Return & Reintegration of Migrant Worker	Bangladesh	East and South Asia	247'619.00	247′619.00	Banking	
7F-10156	7F- 10156.01	Blue Peace Financing	Global (several continents)	Global	2'058'738.00	2'058'738.00	Banking	
7F-10315	7F- 10315.01	Innovative financial solutions	Global (several continents)	Global	1'147'978.00	1'147'978.00	Banking & Insurance	
7F-10385	7F- 10385.01	Inclusion financière dans l'Union Economique et Monétaire Ouest Africaine (UEMOA)	Africa	Sub-Saharan Africa	2′325′000.00	2′325′000.00	Banking	Overlap with PSD portfolio

4.2 Core FSD contribution to specialised organisations 2015-2019

Project Number	Phase	Title	World region	Expenditure 2019	Expenditure 2015- 2019	Implementer	Theme
7F-03813	7F-03813.07	Consultative Group to Assist the Poor (CGAP)	Global (several continents)	-	1'858'115.00	Banking & Insurance	Other NGO Int/Foreign North
	7F-03813.08		Global (several continents)	250'000.00	500'000.00	Banking & Insurance	Other NGO Int/Foreign North
7F-09903	7F-09903.01	Strengthening responsible inclusive finance practices and building capacity in Central America & Caribbean by leveraging SPTF's global work	Global (several continents)	100'000.00	1′350′000.00	Banking	Other NGO Int/Foreign North

4.3 Projects with FSD components 2015-2019²

Project Number	Phase	Title	Partner Country	World region	Expenditure 2019	Expenditure 2015- 2019	Theme
7F-00521	7F-00521.04	KATALYST	Bangladesh	East and South Asia	-	3'036'590.00	Banking
7F-02563	7F-02563.03	Providing for Health P4H	Global (several continents)	Global	85'915.00	6'196'571.00	Insurance
	7F-02563.04		Global (several continents)	Global	2'272'500.00	4'934'500.00	Insurance
7F-03459	7F-03459.05	Rural Livelihoods Development Program	Tanzania (United Republ. of)	Sub-Saharan Africa	-	228'829.00	Banking
7F-04043	7F-04043.03	Accompagnement des Organisations Paysannes et développement de systèmes de marchés durables	Mali	Sub-Saharan Africa	-	1'193'681.00	Banking
	7F-04043.04		Mali	Sub-Saharan Africa	493'853.00	2'294'594.00	Banking
7F-04514	7F-04514.03	Programme d'Appui à la Formation Professionnelle et à	Burkina Faso	Sub-Saharan Africa	4′184.00	380'478.00	Banking

² The overlap between this category 2 (Projects with FSD component) and the other themes of the e+i network (PSD, VSD) was not analysed

Project Number	Phase	Title	Partner Country	World region	Expenditure 2019	Expenditure 2015- 2019	Theme
		l'Apprentissage (PAFPA)					
	7F-04514.04		Burkina Faso	Sub-Saharan Africa	1'038'034.00	1'547'432.00	Banking
7F-04625	7F-04625.03	BiH: Youth Employment (YEP)	Bosnia and Herzegovina	Eastern Europe and CIS	-	825'059.00	Banking
	7F-04625.04		Bosnia and Herzegovina	Eastern Europe and CIS	1'200'000.00	4′500′000.00	Banking
7F-05537	7F-05537.02	Rural Development in the Region of Meghri, Armenia	Armenia	Eastern Europe and CIS	-	1'665'998.00	Banking
7F-05680	7F-05680.01	Programme d'appui à la Modernisation des Exploitations Familiales (PAMEFA)	Burkina Faso	Sub-Saharan Africa	-	42′779.00	Banking
	7F-05680.02		Burkina Faso	Sub-Saharan Africa	-	- 73′276.00	Banking
	7F-05680.03		Burkina Faso	Sub-Saharan Africa	180'791.00	9'036'643.00	Banking
7F-05691	7F-05691.03	Livelihood Programme LP	Afghanistan	East and South Asia	-	1'874'172.00	Banking
			Pakistan	East and South Asia	-	3'111'679.00	Banking

Project Number	Phase	Title	Partner Country	World region	Expenditure 2019	Expenditure 2015- 2019	Theme
7F-05733	7F-05733.03	Appui aux Organisations Rurales du Niger	Niger	Sub-Saharan Africa	-	2'292'700.00	Banking
	7F-05733.04		Niger	Sub-Saharan Africa	1'927'130.00	5'545'076.00	Banking
7F-06102	7F-06102.02	Micro, Small and Medium Enterprise Development in Rural Areas (PYMERURAL)	Central America	Latin America and Caribbean	-	469'808.00	Banking
			Honduras	Latin America and Caribbean	-	- 1'185'379.00	Banking
			Nicaragua	Latin America and Caribbean	-	1'191'376.00	Banking
7F-06349	7F-06349.02	Programme d'appui au système de santé du Sud Kivu (PASS S-Kivu)	Democratic Republic of Congo	Sub-Saharan Africa	-	- 87'262.00	Insurance
	7F-06349.03		Democratic Republic of Congo	Sub-Saharan Africa	372'637.00	8'675'692.00	Insurance
	7F-06349.04		Democratic Republic of Congo	Sub-Saharan Africa	3'677'968.00	6'747'051.00	Insurance
7F-06353	7F-06353.02	INOVAGRO Private Sector Led Rural Growth	Mozambique	Sub-Saharan Africa	- 18'117.00	7'204'840.00	Banking

Project Number	Phase	Title	Partner Country	World region	Expenditure 2019	Expenditure 2015- 2019	Theme
	7F-06353.03		Mozambique	Sub-Saharan Africa	2'640'282.00	4′640′035.00	Banking
7F-06649	7F-06649.02	Promotion des mutuelles de santé au Tchad	Chad	Sub-Saharan Africa	-	1'195'547.00	Insurance
	7F-06649.03		Chad	Sub-Saharan Africa	286'800.00	2'192'306.00	Insurance
7F-06875	7F-06875.01	Enhancing Youth Employability (EYE)	Kosovo	Eastern Europe and CIS	-	3'148'331.00	Banking
	7F-06875.02		Kosovo	Eastern Europe and CIS	2'037'056.00	6'037'056.00	Banking
7F-06963	7F-06963.01	PASDER Développement Rural	Benin	Sub-Saharan Africa	-	1'553'564.00	Banking
	7F-06963.02		Benin	Sub-Saharan Africa	1'498'826.00	10'557'282.00	Banking
7F-06968	7F-06968.01	Programme d'appui à l'Education Non Formelle (PENF)	Mali	Sub-Saharan Africa	-	119'193.00	Banking
	7F-06968.02		Mali	Sub-Saharan Africa	1'625'206.00	9'460'867.00	Banking
	7F-06968.03		Mali	Sub-Saharan Africa	-	-	Banking

Project Number	Phase	Title	Partner Country	World region	Expenditure 2019	Expenditure 2015- 2019	Theme
7F-06982	7F-06982.03	Latin America Regional: Energy Efficiency Brick	Latin America Regional	Latin America and Caribbean	-	4'315'742.00	Banking
7F-07207	7F-07207.02	Safer Migration Project (SaMi)	Nepal	East and South Asia	611′120.00	9'788'909.00	Banking
7F-07312	7F-07312.01	Programa de Reducción de Riesgo	Bolivia	Latin America and Caribbean	-	- 102'961.00	Insurance
	7F-07312.02		Bolivia	Latin America and Caribbean	222.00	1'656'037.00	Insurance
	7F-07312.03		Bolivia	Latin America and Caribbean	92′314.00	2'982'775.00	Insurance
	7F-07312.04		Bolivia	Latin America and Caribbean	3′106.00	1'494'174.00	Insurance
7F-07381	7F-07381.01	Health Promotion & System Strengthening	Tanzania (United Republ. of)	Sub-Saharan Africa	-	985'974.00	Insurance
	7F-07381.02		Tanzania (United Republ. of)	Sub-Saharan Africa	2'400'000.00	18'100'996.00	Insurance
	7F-07381.03		Tanzania (United Republ. of)	Sub-Saharan Africa	1'600'000.00	1'600'000.00	Insurance
7F-07422	7F-07422.02	Sri Lanka Migrant Workers	Sri Lanka	East and South Asia	-	685'593.00	Banking

Project Number	Phase	Title	Partner Country	World region	Expenditure 2019	Expenditure 2015- 2019	Theme
	7F-07422.03		Sri Lanka	East and South Asia	1'397'281.00	5'641'292.00	Banking
7F-07512	7F-07512.01	RSA: Energy Efficiency Building Programm	South Africa	Sub-Saharan Africa	-855.00	86'554.00	Insurance
7F-07536	7F-07536.01	Market Makers	Bosnia and Herzegovina	Eastern Europe and CIS	-	2'931'042.00	Banking
	7F-07536.02		Bosnia and Herzegovina	Eastern Europe and CIS	1'600'693.00	3'001'167.00	Banking
7F-07726	7F-07726.01	Grain Post-Harvest Loss Prevention GPLP	Tanzania (United Republ. of)	Sub-Saharan Africa	-	3'995'320.00	Banking & Insurance
	7F-07726.02		Tanzania (United Republ. of)	Sub-Saharan Africa	900'000.00	1′965′000.00	Banking & Insurance
7F-07793	7F-07793.01	Programme d'Appui à la Petite Irrigation (PAPI)	Niger	Sub-Saharan Africa	1'164'244.00	7'896'752.00	Banking
7F-07802	7F-07802.01	Transforming the Charcoal Sector	Tanzania (United Republ. of)	Sub-Saharan Africa	-	450'928.00	Banking
	7F-07802.02		Tanzania (United Republ. of)	Sub-Saharan Africa	1'320'746.00	6'257'037.00	Banking
	7F-07802.03		Tanzania (United Republ. of)	Sub-Saharan Africa	592'296.00	592'296.00	Banking

Project Number	Phase	Title	Partner Country	World region	Expenditure 2019	Expenditure 2015- 2019	Theme
7F-07811	7F-07811.01	Improving Food Security and Land Governance through investment standards	Global (several continents)	Global	-	100'000.00	Banking
	7F-07811.02		Global (several continents)	Global	255'000.00	2'450'000.00	Banking
	7F-07811.03		Global (several continents)	Global	600'000.00	600'000.00	Banking
7F-07952	7F-07952.01	Making Markets Work for the Chars in Northern Bangladesh (Phase II)	Bangladesh	East and South Asia	-	2'834'374.00	Banking & Insurance
	7F-07952.02		Bangladesh	East and South Asia	500'000.00	2'900'000.00	Banking & Insurance
7F-08023	7F-08023.01	ASAP-M: Appui Suisse aux Associations Professionnelles au Maroc	Morocco	North Africa and Middle East	-	1′503′419.00	Banking
	7F-08023.02		Morocco	North Africa and Middle East	677′161.00	1'097'161.00	Banking
7F-08181	7F-08181.01	Increased Market Employability (IME)	Macedonia (former Yugosl.Rep.)	Eastern Europe and CIS	253′749.00	6'123'396.00	Banking

Project Number	Phase	Title	Partner Country	World region	Expenditure 2019	Expenditure 2015- 2019	Theme
	7F-08181.02		Macedonia (former Yugosl.Rep.)	Eastern Europe and CIS	644'021.00	644'021.00	Banking
7F-08214	7F-08214.01	HortiSempre	Mozambique	Sub-Saharan Africa	-	2'470'298.00	Banking & Insurance
	7F-08214.02		Mozambique	Sub-Saharan Africa	1′575′354.00	5'026'782.00	Banking & Insurance
7F-08220	7F-08220.01	Programme de Développement des Infrastructures Économiques et Marchandes au Bénin (PDIEM)	Benin	Sub-Saharan Africa	111'232.00	7'087'250.00	Banking
	7F-08220.02		Benin	Sub-Saharan Africa	1'634'999.00	3'390'132.00	Banking
7F-08249	7F-08249.01	Entreprendre Solidaire avec son Territoire au Bénin	Benin	Sub-Saharan Africa	-	2'236'158.00	Banking
	7F-08249.02		Benin	Sub-Saharan Africa	1'411'129.00	2'678'856.00	Banking
7F-08310	7F-08310.01	Making Labour Market Work for Young People in Albania	Albania	Eastern Europe and CIS	-	2′725′611.00	Banking

Project Number	Phase	Title	Partner Country	World region	Expenditure 2019	Expenditure 2015- 2019	Theme
	7F-08310.02		Albania	Eastern Europe and CIS	1'800'000.00	4'333'126.00	Banking
7F-08320	7F-08320.01	Promoting off-farm employment and income in the Great Lakes Region through climate responsive construction material production	Great Lakes	Sub-Saharan Africa	-	2'128'203.00	Banking
	7F-08320.02		Great Lakes	Sub-Saharan Africa	1'582'829.00	8'841'956.00	Banking
7F-08418	7F-08418.01	SME Development in Alai/chon Alai	Kyrgyzstan	Eastern Europe and CIS	-	2'023'537.00	Banking
	7F-08418.02		Kyrgyzstan	Eastern Europe and CIS	750'000.00	1'120'000.00	Banking
7F-08467	7F-08467.01	Reducing youth unemployment in Kosovo with the help of the private sector	Kosovo	Eastern Europe and CIS	-	4′725′471.00	Banking
	7F-08467.02		Kosovo	Eastern Europe and CIS	1'600'000.00	4'100'000.00	Banking
7F-08486	7F-08486.01	Nepal Agricultural Markets Development Programme (NAMDP)	Nepal	East and South Asia	1′144′770.00	6'250'091.00	Banking & Insurance

Project Number	Phase	Title	Partner Country	World region	Expenditure 2019	Expenditure 2015- 2019	Theme
7F-08498	7F-08498.01	Postharvest Management in Sub- Saharan Africa	Africa	Sub-Saharan Africa	-	1'358'648.00	Banking
			Mozambique	Sub-Saharan Africa	-	2'850.00	Banking
	7F-08498.02		Africa	Sub-Saharan Africa	115′500.00	1'995'500.00	Banking
7F-08615	7F-08615.01	Programme d'Appui aux Filières Agropastorales de Sikasso – PAFA	Mali	Sub-Saharan Africa	3'831'315.00	12'107'154.00	Banking
7F-08660	7F-08660.01	Healthcare in the Great Lakes region: taking healthcare to the people	Great Lakes	Sub-Saharan Africa	-	6'422'524.00	Insurance
	7F-08660.02		Rwanda	Sub-Saharan Africa	269'068.00	1'212'706.00	Insurance
7F-08664	7F-08664.01	Health Insurance for Garment Workers	Bangladesh	East and South Asia	-	178′406.00	Insurance
7F-08727	7F-08727.01	Skills for Jobs	Albania	Eastern Europe and CIS	482′533.00	7'794'463.00	Banking
	7F-08727.02		Albania	Eastern Europe and CIS	2'000'000.00	2'000'000.00	Banking

Project Number	Phase	Title	Partner Country	World region	Expenditure 2019	Expenditure 2015- 2019	Theme
7F-08752	7F-08752.01	Appui aux Districts Sanitaires au Tchad	Chad	Sub-Saharan Africa	269'044.00	8'319'372.00	Insurance
	7F-08752.02		Chad	Sub-Saharan Africa	2'200'000.00	4'400'000.00	Insurance
7F-08764	7F-08764.07	Contributions to OCHA Field Operations in 2019	Iraq	North Africa and Middle East	-	500'000.00	Banking
			Palestine (occup. Territory)	North Africa and Middle East	-	500'000.00	Banking
			Syrian Arab Republic	North Africa and Middle East	-	600'000.00	Banking
			Yemen	North Africa and Middle East	-	400'000.00	Banking
	7F-08764.08		Colombia	Latin America and Caribbean	-	500′000.00	Banking
			Myanmar	East and South Asia	-	500'000.00	Banking
	7F-08764.09		Central African Republic	Sub-Saharan Africa	-	300′000.00	Banking
			Democratic Republic of Congo	Sub-Saharan Africa	-	300'000.00	Banking

Project Number	Phase	Title	Partner Country	World region	Expenditure 2019	Expenditure 2015- 2019	Theme
			Ethiopia	Sub-Saharan Africa	-	300'000.00	Banking
			Somalia	Sub-Saharan Africa	-	300'000.00	Banking
			South Sudan	Sub-Saharan Africa	-	500'000.00	Banking
			Sudan	Sub-Saharan Africa	-	300'000.00	Banking
			West Africa Regional	Sub-Saharan Africa	-	500'000.00	Banking
	7F-08764.10		Democratic Republic of Congo	Sub-Saharan Africa	-	400'000.00	Banking
			South Sudan	Sub-Saharan Africa	-	400'000.00	Banking
			Sudan	Sub-Saharan Africa	-	400'000.00	Banking
			West Africa Regional	Sub-Saharan Africa	-	800'000.00	Banking
	7F-08764.11		Colombia	Latin America and Caribbean	-	300'000.00	Banking
			Myanmar	East and South Asia	-	300'000.00	Banking

Project Number	Phase	Title	Partner Country	World region	Expenditure 2019	Expenditure 2015- 2019	Theme
			Ukraine	Eastern Europe and CIS	-	300'000.00	Banking
	7F-08764.12		MENA regional	North Africa and Middle East	-	500'000.00	Banking
			Palestine (occup. Territory)	North Africa and Middle East	-	500'000.00	Banking
			Syrian Arab Republic	North Africa and Middle East	-	600'000.00	Banking
	7F-08764.13		Myanmar	East and South Asia	-	300'000.00	Banking
			Sudan	Sub-Saharan Africa	-	400'000.00	Banking
			Syrian Arab Republic	North Africa and Middle East	-	300'000.00	Banking
	7F-08764.14		Palestine (occup. Territory)	North Africa and Middle East	-	500'000.00	Banking
			Syrian Arab Republic	North Africa and Middle East	-	600'000.00	Banking
	7F-08764.15		Colombia	Latin America and Caribbean	-	250'000.00	Banking
			Ukraine	Eastern Europe and CIS	-	250'000.00	Banking

Project Number	Phase	Title	Partner Country	World region	Expenditure 2019	Expenditure 2015- 2019	Theme
	7F-08764.16		Ethiopia	Sub-Saharan Africa	-	500'000.00	Banking
			Somalia	Sub-Saharan Africa	-	500'000.00	Banking
			South Sudan	Sub-Saharan Africa	-	500'000.00	Banking
	7F-08764.17		Somalia	Sub-Saharan Africa	-	500'000.00	Banking
	7F-08764.18		Colombia	Latin America and Caribbean	-	250'000.00	Banking
			Ukraine	Eastern Europe and CIS	-	250'000.00	Banking
	7F-08764.19		Palestine (occup. Territory)	North Africa and Middle East	-	500'000.00	Banking
			Syrian Arab Republic	North Africa and Middle East	-	600'000.00	Banking
	7F-08764.20		Democratic Republic of Congo	Sub-Saharan Africa	-	500'000.00	Banking
			Ethiopia	Sub-Saharan Africa	-	500'000.00	Banking
			South Sudan	Sub-Saharan Africa	-	500'000.00	Banking

Project Number	Phase	Title	Partner Country	World region	Expenditure 2019	Expenditure 2015- 2019	Theme
	7F-08764.21		Somalia	Sub-Saharan Africa	-	500'000.00	Banking
	7F-08764.22		Colombia	Latin America and Caribbean	250'000.00	250'000.00	Banking
			Democratic Republic of Congo	Sub-Saharan Africa	500'000.00	500'000.00	Banking
			Ethiopia	Sub-Saharan Africa	500'000.00	500'000.00	Banking
			Palestine (occup. Territory)	North Africa and Middle East	500'000.00	500'000.00	Banking
			Somalia	Sub-Saharan Africa	500'000.00	500'000.00	Banking
			South Sudan	Sub-Saharan Africa	500'000.00	500'000.00	Banking
			Syrian Arab Republic	North Africa and Middle East	600'000.00	600'000.00	Banking
			Ukraine	Eastern Europe and CIS	250′000.00	250'000.00	Banking
7F-08840	7F-08840.01	Programme de Valorisation du Potentiel Agro- Pastoral dans l'Est du	Burkina Faso	Sub-Saharan Africa	6′484.00	6'030'463.00	Banking

Project Number	Phase	Title	Partner Country	World region	Expenditure 2019	Expenditure 2015- 2019	Theme
		Burkina Faso (VALPAPE) Phase 2					
	7F-08840.02		Burkina Faso	Sub-Saharan Africa	2′581′431.00	2'581'431.00	Banking
7F-08841	7F-08841.01	Decent Work for Migrants from South Asia	South Asia Regional	East and South Asia	- 53′529.00	6′534′619.00	Banking
	7F-08841.02		South Asia Regional	East and South Asia	34'303.00	34'303.00	Banking
7F-08844	7F-08844.01	GRO-Myanmar (Generating Rubber Opportunities in Myanmar)	Myanmar	East and South Asia	-	2'689'700.00	Banking
	7F-08844.02		Myanmar	East and South Asia	1′235′000.00	2'735'283.00	Banking
7F-09004	7F-09004.01	Somalia Resilience Programme - SomReP	Somalia	Sub-Saharan Africa	-	50'000.00	Banking
	7F-09004.02		Somalia	Sub-Saharan Africa	-	1'000'000.00	Banking
	7F-09004.03		Somalia	Sub-Saharan Africa	-	2'450'000.00	Banking
	7F-09004.04		Somalia	Sub-Saharan Africa	1'298'210.00	2'798'210.00	Banking

Project Number	Phase	Title	Partner Country	World region	Expenditure 2019	Expenditure 2015- 2019	Theme
7F-09030	7F-09030.01	Community-Led Coastal Management in the Gulf of Mottama	Myanmar	East and South Asia	-	3'829'127.00	Banking
	7F-09030.02		Myanmar	East and South Asia	1′900′000.00	3'900'000.00	Banking
7F-09082	7F-09082.01	Sanitation Market Systems - SanMarkS	Bangladesh	East and South Asia	-	4'024'599.00	Banking
	7F-09082.02		Bangladesh	East and South Asia	1′000′000.00	1'000'000.00	Banking
7F-09214	7F-09214.01	BF81-AgriFinance Burkina	Burkina Faso	Sub-Saharan Africa	-	32'924.00	Banking
7F-09216	7F-09216.01	M75 Programme d'Appui au Secteur de l'Elevage au Mali – PASEM	Mali	Sub-Saharan Africa	1'856'603.00	3'454'276.00	Banking
7F-09219	7F-09219.01	B-SkillFUL	Bangladesh	East and South Asia	302'403.00	4'246'966.00	Banking
7F-09348	7F-09348.01	Opportunities For Youth Employment	Tanzania (United Republ. of)	Sub-Saharan Africa	1'236'938.00	6'303'134.00	Banking
7F-09421	7F-09421.01	Pandemic Emergency Financing Facility	Global (several continents)	Global	-	328′500.00	Banking
7F-09523	7F-09523.01	Prabriddhi - Local Economic	Bangladesh	East and South Asia	872'792.00	1'390'309.00	Banking

Project Number	Phase	Title	Partner Country	World region	Expenditure 2019	Expenditure 2015- 2019	Theme
		Development (LED) at District Level					
7F-09605	7F-09605.01	Open HIMIS	Global (several continents)	Global	690'000.00	2'342'850.00	Insurance
7F-09630	7F-09630.01	Skills for Life, Kakuma	Kenya	Sub-Saharan Africa	51'074.00	1'501'074.00	Banking
	7F-09630.02		Kenya	Sub-Saharan Africa	1'940'000.00	1'940'000.00	Banking
7F-09641	7F-09641.01	Federal Government of Somalia and UN Joint Programme on Youth Employment	Somalia	Sub-Saharan Africa	-	3'160'000.00	Banking
7F-09718	7F-09717.01	Pakistan: ADB, National Disaster Risk Management Fund (NDRMF)	Pakistan	East and South Asia	855'000.00	1′905′000.00	Insurance
7F-09837	7F-09837.01	Pakistan NDRMF Consultant Disaster Risk Financing	Pakistan	North Africa and Middle East	96'666.00	148'454.00	Insurance
7F-09004 ³	7F-09957.01	Somalia Resilience Programme - SomReP	Somalia		1′000′000.00	1'000'000.00	Banking

_

 $^{^{3}}$ Same project as 7F- 09957. Both to be counted as one single project

Project Number	Phase	Title	Partner Country	World region	Expenditure 2019	Expenditure 2015- 2019	Theme
7F-10238	7F-10238.01	UN-Gender RWANDA	Rwanda	Sub-Saharan Africa	475'000.00	475′000.00	Banking
7F-10346	7F-10346.01	Cross Border Trade for Peace	Great Lakes	Sub-Saharan Africa	285'000.00	285'000.00	Banking

1. Annex

5.1 Annex 1 SAP codes for FSD

<u>Current sector codes</u> clearly attributable to FSD:

Sector Group	Code	Text	Definition
Employment & economic dev.	20011	Financial policy and administrative management (incl. financial inclusion)	Finance sector policy, planning and programmes; institution capacity building and advice; financial markets and systems; Financial inclusion programmes.
Employment & economic dev.	20012	Informal/semi-formal financial intermediaries	Informal/semi-formal financial intermediaries in the banking and insurance sector (micro credit, savings and credit cooperatives, Fintechs, etc.): institution capacity building and advice, community-based insurance schemes, product innovation, innovation in distribution channels, financial education of end customers.
Employment & economic dev.	20095	Formal banking & insurance	Formal financial intermediaries in the banking and insurance sector (banks and insurance companies, microfinance institutions, Fintechs, insurtechs, etc.): institution capacity building and advice, development of market infrastructure, product innovation, innovation in distribution channels, financial education of end customers.
Agriculture / Food security	20026	Agricultural financial services	Financial intermediaries for the agricultural sector including credit schemes; crop insurance.
Migration	20068	Remittance facilitation, promotion and optimisation	Includes programmes aiming at reducing the sending costs of remittances. Also includes programmes encouraging remittances and/or their use for developmental projects.

Old sector codes:

Old sector codes clearly attributable to FSD from before 31.12.2016:

Sector group	Code	Text	Definition
Economy and Employment	12743	Financial inclusion (global & policy level)	Other, general and unspecified finance and banking sector activities; in particular finance sector policy, planning and programmes; institution capacity building and advice; financial markets and systems.
Economy and Employment	12771	Banking (micro & meso level)	Microcredit, savings and credit cooperatives, money transfer, etc.
Economy and Employment	12772	Insurance (micro & meso level)	Agricultural and microinsurance.
Economy and Employment	12742	Investment and revolving funds	Micro credit, savings and credit co-operatives etc.